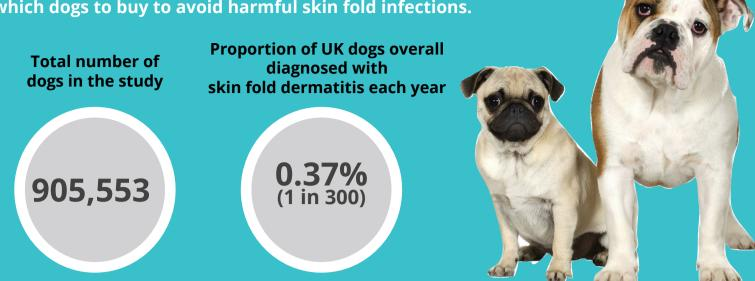
Skin fold dermatitis in dogs in the UK VetCompass

 \odot

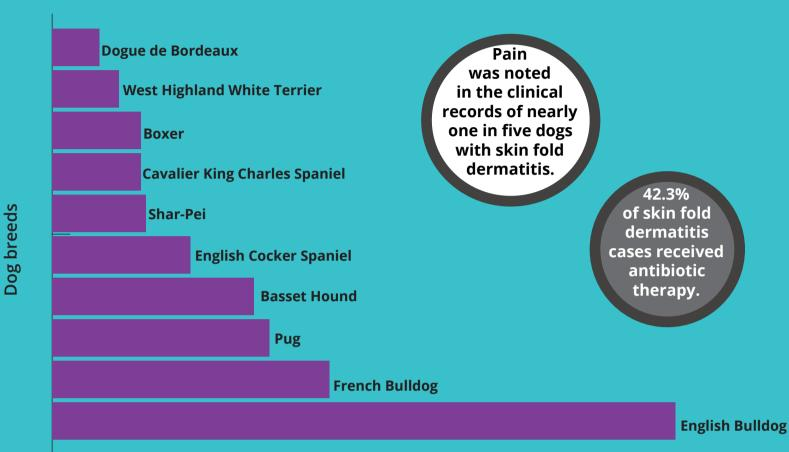
Skin fold dermatitis results from skin friction, moisture and lack of ventilation deep in skin folds, and can be very painful and irritating. Skin folds can occur within typical conformation (body shape) in some breeds, or can follow obesity or skin diseases. Dramatically rising popularity of several flat-faced (brachycephalic) breeds has worsened the welfare impact from skin fold dermatitis on dogs at a population level.

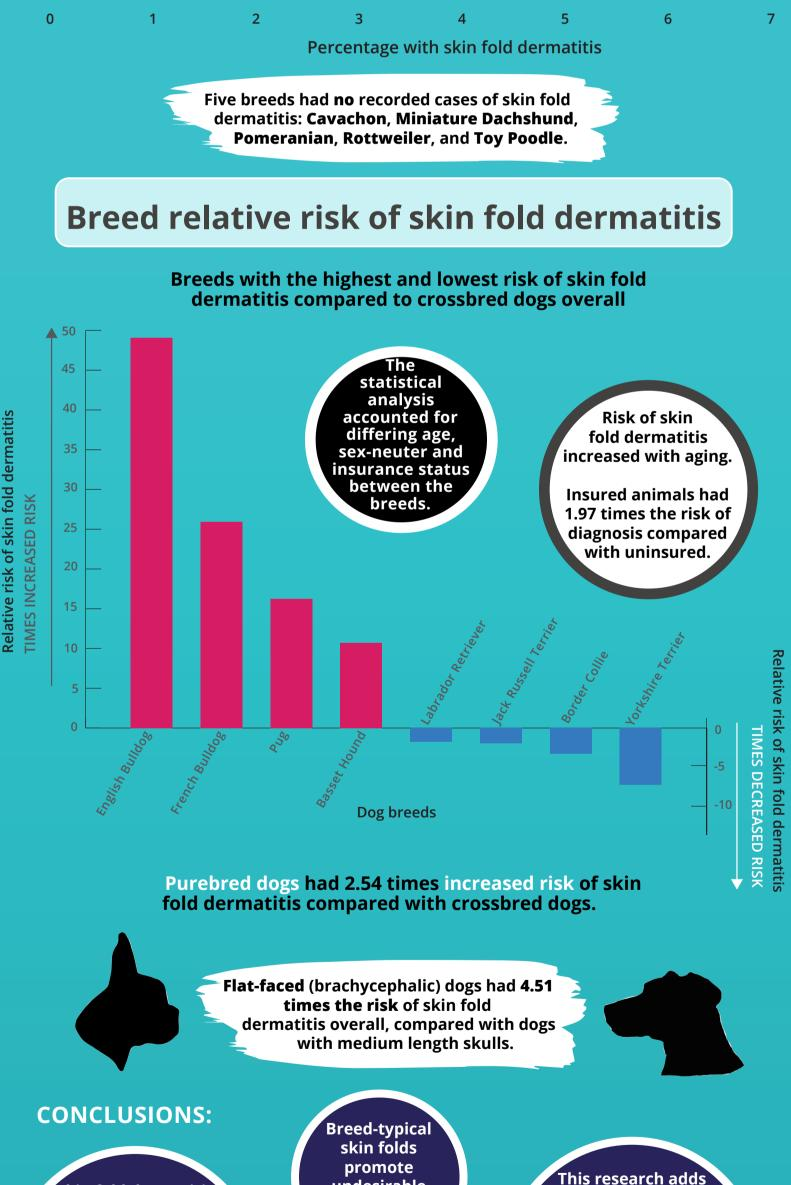
This study aimed to investigate the frequency, welfare impact and clinical management of skin fold dermatitis in dogs in the UK. This evidence can help owners to make health-focused decisions on which dogs to buy to avoid harmful skin fold infections.



Breed prevalence of skin fold dermatitis

Breeds with the highest proportion of skin fold dermatitis





Skin fold dermatitis is often a chronic problem requiring life-long skin care. Before purchasing a breed with marked skin folding, owners should commit to the dog's need for life-long skin care. undesirable antibiotic use in dogs.

By moving away from extreme body shape such as short skulls in highly predisposed breeds such as English Bulldog, French Bulldog and Pug, future generations could be protected from skin fold dermatitis. further evidence to the welfare concerns around high popularity of dog breeds with extreme body shapes. The message to anyone considering getting a dog is to 'Stop and think before buying a flatfaced dog'.

CLICK TO READ THE FULL STUDY

O'Neill et al. (2022) "Ironing out the wrinkles and folds in the epidemiology of skin fold dermatitis in dog breeds in the UK" Journal of Small Animal Practice

RVC VetCompass https://www.rvc.ac.uk/vetcompass carries out welfare research based on anonymised clinical information shared from over 30% of UK veterinary practices. We are very grateful to the owners and veterinary professionals who contribute to VetCompass research.



